

1. Combo SPDIF Coaxial/ **Optical Input and Output** The Combo SPDIF socket is auto-switching.

With USB audio signal applied:

SPDIF Output: Coaxial

- Without USB audio signal applied:
- SPDIF Input: Coaxial/Optical (Toslink Mini-Plug) Input

Tip: a Toslink Mini-Plug to Toslink adaptor is included for connecting a normal Toslink optical cable.

Tip: The SPDIF standard supports only PCM up to 192kHz.

2. RCA Line Output

To amplifier, receiver, HiFi system or similar. See Section 12 for details.

Tip: on the underside, it is possible to select "Direct" or "Pre-Amplifier" mode. In the Pre-Amplifier mode, the iDSD functions as a DAC/pre-amplifier (only make the selection with the unit powered off)

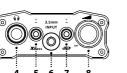
0

3. USB Input

From a computer, connect via USB cable (this also provides charging for the internal battery.) From a Smart Device, such as iPhone use a Camera Connection Kit/Lighting-to-USB Camera Adapter.

Tip: To use the micro iDSD in Battery Power mode, power on the micro iDSD BEFORE connection to the PC otherwise the iDSD will run in USB Power mode.





4. Headphone jack 6.3mm Connect headphones

Tip: With a new pair of IEMs/Headphones, ALWAYS start with the volume no higher than 9 o' clock and with the Power Mode set to "Eco."

5. XBass®

XBass[®] was uniquely-designed to extend bass response to suit different headphones.

• For bass shy headphones. Direct.

6. Input 3.5mm

From a music source with 3.5mm connection for feeding a direct audio signal (e.g. 3.5mm output from an iPhone.)

7.3D HolographicSound®

ON - OFF

3D HolographicSound® for Headphones: recreates a holographic sound field like listening to a pair of speakers.

 This is activated when a 6.3mm headphone has been inserted

3D HolographicSound® for Speakers: puts the bass frequencies back outside of the speakers, in-line with the treble and mid-range.

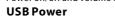
 This is activated when no 6 3mm headphone plug has been inserted.


Tip: These two analogue signal processing systems (3D HolographicSound[®] for Headphones and 3D

HolographicSound[®] for Speakers) are distinctly different and designed for their respective types of audio output.

Tip: Sonically-hindering DSP is NOT used for XBass nor 3D HolographicSound[®] systems. They use the highestquality discrete components and operate purely in the analogue domain. Hence all the clarity and resolution of the original music is retained.

8. Analogue Volume Control Power on/off and volume control





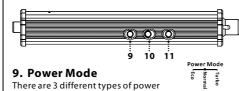
Battery Power



Tip: Under Battery Power mode, the micro iDSD will continue to use battery power even if the USB cable is connected afterwards

Tip: For Apple iPhone/ iPad/iPod Touch, Android devices, please use Battery Power, otherwise you may receive error messaaes from vour device.

Tip: For connection to Apple devices, the Apple USB Camera Adapter is required. For connection to Android devices, an OTG cable and appropriate OS support are required. For more information, please refer to www.ifiaudio com



output levels to drive different head phones from the most sensitive In-Ear-Monitors(IEMs) through to the most demanding over-the-ear headphones.

Approximate listening time (in Battery mode with typical headphones)

= for high-sensitivity IEMs Fco

- (Default, ~12 hours). Normal = for medium-sensitivity headphones
- (~19 hours). Turbo = for the most-demanding headphones
- (~6 hours).

Tip: See section 12. For how Power mode is used in conjunction with Direct/Preamplifier mode

WARNING: when first starting out, do not set the volume control higher than 9 o' clock and only in "Eco" mode as the headphone amplifier of the iDSD is exceptionally powerful. iFi is not responsible for any headphone/hearing damage arising from incorrect use.

10. Polarity

Adjustable signal polarity of music playback. For a digital signal source only (ie. not for an analogue signal via the 3.5mm input.)

Polarity

Phase

11. Digital Filter


The following are user-selectable: DSD: Extreme/Extended/

Standard Range (analogue) filters

PCM: Bit-Perfect/Minimum-Phase/Standard (digital) filters

DXD: Bit-Perfect Processing (fixed) analogue filter

Tip: For PCM we recommend "Bit-Perfect" for listening and "Standard" for measurements. For DSD, select Extreme/Extended/Standard to find the one that sounds best for listening and "Standard Range" for



warranty

In order to activate the warranty for this iFi product, you must register with the iFi

Component :

website.

Serial no:

	$\langle \rangle$
Eco = 0 dB	LED
Normal/Turbo = 9dB Tip: Only make the selection with the unit powered off.	Power ON:
13. iEMatch switch iEMatch [®]	LED Color Mode Magenta DSD512 22.5/24.5MHz
With the iEMatch, even the most	Blue DSD256 11.2/12.2MHz Cyan DSD128/DSD64 2.8/3.1/5.6/6.2MHz
sensitive In-Ear-Monitors (IEMs) can be matched to the iDSD.	White DXD705/768kHz Yellow 176/192kHz DXD352/384kHz
Off	Green 44/48/88/96kHz
संक्रें High Sensitivity: For High Sensitivity IEMs.	Green(Flashing) Awaiting USB Connection Red Battery Low
Ultra Sensitivity: For Ultra Sensitivity IEMs.	None Battery Empty
~	Power OFF:
	LED Color Mode Blue* Charging
	When the iDSD is fully-charged, the Blue LED will no longer be lit.
14	Specifications
14. SmartPower [®] SmartPower [®] Charging	Formats supported:
The USB type "A" port located to the 5V/1.5A	DSD512/256/128/64, Octa/Quad/Double/Single- Speed DSD
side is able to recharge a Smart device. SmartPower® will automatically detect an	DXD(768/705.6/384/352.8kHz), Double/Single-
iPhone/Android or similar and commence charging.	Speed DXD PCM(768/705.6/384/352.8/192/176.4/96/88.2/
However, the micro iDSD must be switched OFF as it cannot charge and playback music simultaneously.	48/44.1kHz)
Tip: Any USB connected device can be recharged but with	 Filters: PCM - Bit-Perfect Processing/Minimum
larger devices such as tablets, the SmartPower battery will charge, but will be rapidly drained. Hence, it is not	Phase/Standard DSD - Extreme/Extended/Standard Bandwidth
recommended for such applications	DXD - Bit-Perfect Processing
Tip: MAC OSX (10.6 or later) has built-in native support for the iDSD.	Digital Inputs: High-Speed Asynchronous USB 2.0 (32bit/768kHz)
	SPDIF Coaxial/Optical
MS Windows (XP or later), please download and install the driver software BEFORE connecting the iDSD to the	 Digital Output: SPDIF Coaxial Audio Input: 3.5mm
computer (www.ifi-audio.com).	Audio Output:
Tip: For the best sound quality, always set the volume control on the computer and the playback software to	6.3mm RCA Line out (2V fixed/2V-5V variable)
100%.	Power Output:
	Turbo (8.0V max/4,000 mW @ 16 Ohm) Normal (4.0V/1,000 mW @ 16 Ohm)
	Eco (2.0V/250mW@16 Ohm)
	 Battery: Lithium-polymer 4800mAh Power System: USB BCP V1.2 compliant up to
	1500mA charging current
	 Power (max): <2W idle, 4W max Dimensions: 177(l) x 67(w) x 28(h) mm
	 Weight: 310g (0.68 lbs)
	ifi-audio.com Ver1.2
	Terms & Conditions
	iFi guarantees that this iFi product shall be free from defects in materials and workmanship for a period of 1 year for parts and labour.
	The warranty period begins at the date of retail sale by an authorized iFi distributor/dealer and is subject to the following requirements and understandings:
	 It is the responsibility of the buyer within 30 days from the original sale, to register and activate the product warranty with the iFi
	website. • The original invoice must be produced for authentication prior to
	 The original involce into the produce for adhenic action prior to any warranty claim. The iFi product must not have been modified in any manner
	Ine iFi product must not nave been modified in any manner whatsoever, or the warranty will immediately become void. The iFi warranty is only valid in the country of original sale.
	 The product must not have been stored in a humid environment; nor subjected to weather, water, or saltwater spray.
	iFi shall not, under any circumstances, be liable for any incidental or consequential damages arising from the loss of property
	or other damage or losses due to the failure of an iFi product. iFi is not liable for loss of use or inconvenience caused by the failure of an iFi
	product. IFI is not liable for damage caused to other audio components because of the failure of an IFI product.
	 During the warranty period, iFi will repair the product to working order, or, at iFi's option, replace the defective module with a
	similar available product. • All repairs performed after expiry of the warranty period will be
	charged to the owner and will carry a 180-day warranty on parts and labour. The customer is responsible for shipping the unit to the iFi
	distributor in the original packaging. This includes the payment of any shipping charges and related taxes.
	 Should any warranty issues arise, the decision of iFi is full and final.
	ifi-audio.com